TECHNICAL SPECIFICATIONS

(1524 mm) L x (914 mm) W x (489 mm) H

Nova[™] 536 Whirlpool Bath

NOV6036 WRL 2XX NOV6036 WRL 2XX

Nova 536 Whirlpool Bath Right Hand (H532) Nova 536 Whirlpool Bath Left Hand (H531)

Nova[™] 536 Bath

NOV6036 BUX XXX

KEY DIMENSIONS

60" L x 36" W x 19-1/4" H

DRAIN/OVERFLOW

DIMENSIONS

Nova 536 Bath H533)

INSTALLATION NOTES

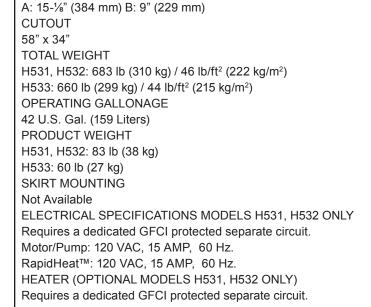
Refer to installation instructions included with fixture before beginning installation. Please confirm product availability and specifications before commencing with any installation work.

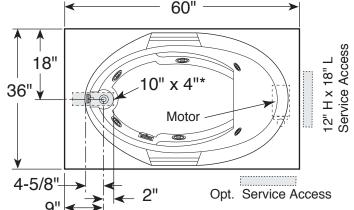
Jacuzzi

PRODUCT SPECIFICATIONS AND AVAILABILITY ARE SUBJECT TO CHANGE WITHOUT NOTICE.

FEATURES, UPGRADES & ACCESSORIES

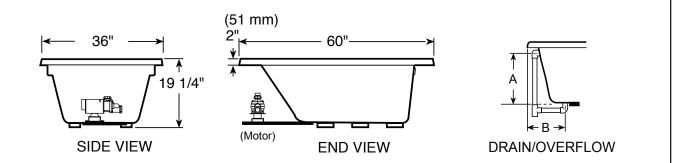
- · Right and Left Hand Drain Location
- · Accessories / Hardware:
 - Trip-Lever Drain Kit #X559 Rotary Drain Kit, 26" Cable #8730
 - TheraPro Jet Trim Kit: #GU44
 - AccuPro Jet Trim Kit: #GU45
- Trim Kit Finishes Available:
 - (827) Chrome
 - (826) Brushed Nickel
 - (849) Oil Rubbed Bronze





Product Shown: Nova 536 Whirlpool Bath Left Hand Model: H531

* Measurements inside unit represent cutout in floor to allow for drain/overflow.Minimum Service Access dimensions given.



© 2016 Jacuzzi Luxury Bath • For additional information call Customer Service 800-288-4002 • www.jacuzzi.com/technicalspecs

Refer to installation instructions included with fixture before beginning installation. Please confirm product availability and specifications before commencing with any installation work. PRODUCT SPECIFICATIONS AND AVAILABILITY ARE SUBJECT TO CHANGE WITHOUT NOTICE. QA19000B