Mio 6636 Pure Air Bath



Product Codes beginning with: MIO6636ACR

Also applies to products sold under part numbers: HU10, HU30

TECHNICAL SPECIFICATIONS				
	English	Metric		
Outer Dimensions	66" L x 36" W x 25" H	1676 mm L x 915 mm W x 635 mm H		
Interior Dimensions (bottom of bath) L x W (Mid) x W (End)	41" L x 21 1/4" W x 21 1/4" W	1041 mm L x 540 mm W x 540 mm W		
Drain/Blower Configuration	Center drain/Right end blower	Center drain/Right end blower		
Bath Weight (empty)	126 lbs	57 kg		
Total Weight/Floor Loading	959 lbs 58.1 lbs/ft²	435 kg 283.5 kg/m ²		
Operating Gallonage (min-max)	38 (min) 70 (max) U.S. Gals	144 (min) 265 (max) L		
Electrical Specifications	Each component requires a separate, dedicated GCFI protected circuit(s)			
Blower	120V 15A 60HZ			
Chromatherapy (if selected)	120V 15A 60HZ			

FEATURES, UPGRADES & ACCESSORIES

Material Type: High-Gloss Acrylic Install Type: Drop-in or Undermount

Available Colors: White (W), Almond (A), Oyster (Y), Black (B)

Cut-out Template: HQ96000 Standard (Included) Features: Chromatherapy lighting, 800w blower, bottom and side air channels

Available Control Systems:
J4 Luxury Control Panel (standard)
J5 Luxury LCD Control Panel

Available Upgrades:

900w blower (with J5 LCD Control Panel)

Available Accessories:

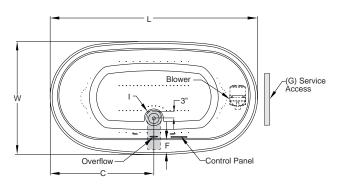
HP55 Rotary Drain Kit (specify metal finish) DA34 Rotary Drain Kit PVC (specify metal finish)

827: Chrome, 826: Brushed Nickel, 845: Oil Rubbed Bronze

C263 Curved Pillow (specify color) 959: White, 958: Almond, 969: Oyster

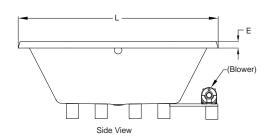
GD56 Light Chromatherapy Add-on Kit

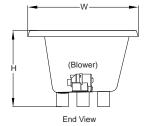
KEY DIMENSIONS

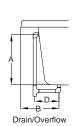


*Deck width reflects only area indicated on detail.

Letter	Description	English	Metric
L	Outer Length	66"	1676 mm
W	Outer Width	36"	915 mm
Н	Overall Height	25"	635 mm
Α	Overflow Height	17 7/8"	454 mm
В	Long Edge to Drain Center	13 7/16 "	295 mm
С	Short Edge to Drain Center	33"	838 mm
D	Drain Shoe Length	6 7/8"	173 mm
Е	Deck Height	2"	51 mm
F	Deck Width*	6 5/8"	168 mm
G	Service Access Dimensions	12" H x 18" L	305 mm x 457 mm
I	Floor Cut-out for Drain	12" x 4"	305 mm x 102 mm







NOTE: Graphics May Not be to Scale