

specifications

MODEL

- · NW55826 TUB FILLER FAUCET BRUSHED NICKEL
- · NW55827 TUB FILLER FAUCET CHROME

FEATURES

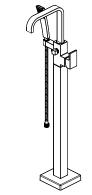
- · Ceramic Cartridge
- · Lever Style Handle
- · 1/2" IPS connections
- \cdot Min Flow Rate: 2.4 GPM at 20 PSI
- · Max Flow Rate: 6.5 GPM at 60 PSI
- · Hand Shower Max Flow Rate: 1.8 GPM at 80 PSI

CODE COMPLIANCE

- · ASME A112.18.1 / CSA B125.1
- · IAPMO Certified

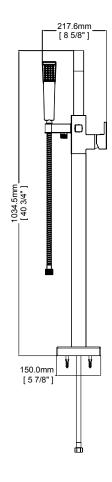
WARRANTY

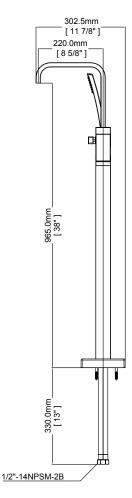
· Limited Lifetime Warranty



FREESTANDING TUB FILLER

MODEL	FINISH
NW55826	Brushed Nickel
NW55827	Chrome





INSTALLATION DIMENSIONS

WARNING: Not suitable for installation in concrete floors

Jacuzzi reserves the right to make changes in specifications and materials and to change and discontinue models, both without the notice or obligation. Dimensions are for reference only.

06/01/18 Rev. C